
ST. THOMAS KINDERGARTEN, SAHIBABAD MATHS WORKSHEET 6 CLASS – PREP.

NAME	SECTION
<u> <mark>Instructíons</mark>:-</u>	Write and learn counting 31 to 40.
(Do 1 page in	Maths Notebook)




Fill the missing numbers. Do one page.

		3		5
	7	8	q	
П	12		14	
	17	18		20
21		23	24	
26	27			30
	32	33	34	
36		38		40

ST. THOMAS KINDERGARTEN, SAHIBABAD ENGLISH WORKSHEET 6 CLASS - PREP.

NAME-	SECTION
-------	---------

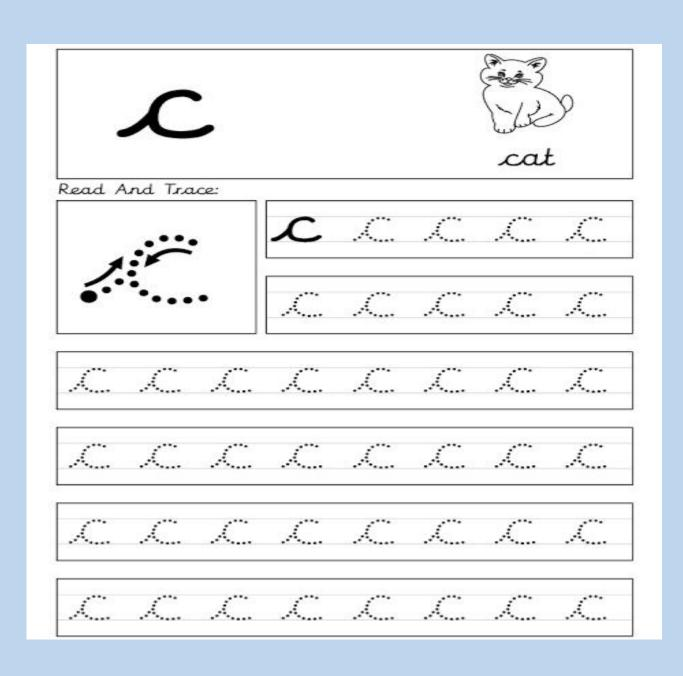
Instructions: With the help of the below given pictures, let us begin with learning the letter 'c'.




Note:- Parents are requested to refer to the below link for accurate and joyful learning of small cursive alphabet 'c'.

https://youtu.be/AAmVGxNF--w

Look at the pattern below and learn to write cursive letter 'c'. Write 1 page in English notebook.



Look at the pattern below and learn to write cursive letter 'c'. Write 1 page.



ST. THOMAS KINDERGARTEN, SAHIBABAD HINDI WORKSHEET 6 CLASS - PREP.

NAME:-	SECTION-
NMINIE."	SECTION-


Instructions:- With the help of the pictures given below let us learn the akshar(ग).



Note:- Parents are requested to refer to the below link for accurate and joyful learning of hindi vyanjan 'ग'.

https://youtu.be/u5HRtZiMGEg

Write 1 page akshar (ग) in Hindi notebook.



Write 1 page akshar (ग).

